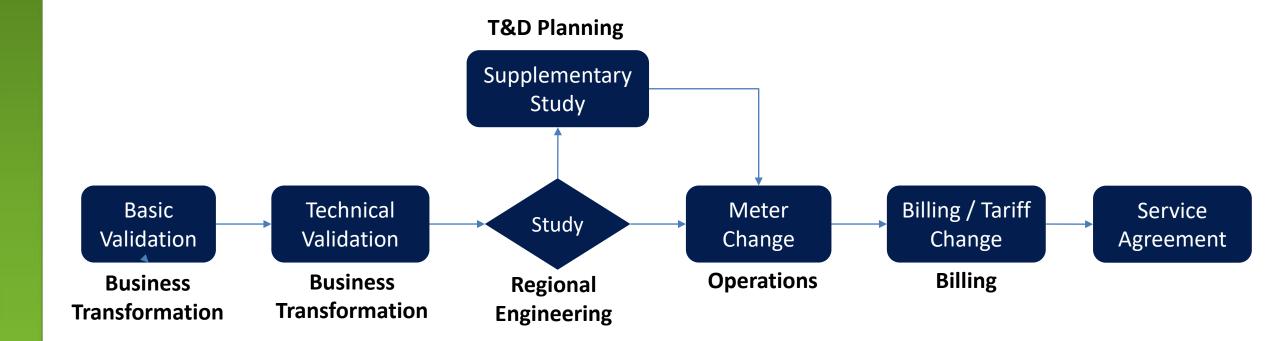


Discussion Topics

- 1. Interconnection Process
- 2. Expediting the Backlog
- 3. Communications (NEM Queue)
- 4. Contacts

Basic Interconnection Process (<25 kW)



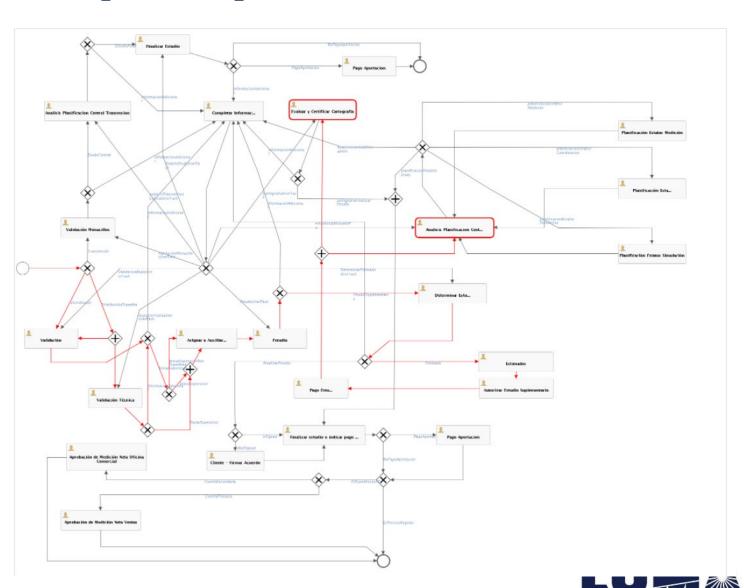


Basic Process Detail (cont.)

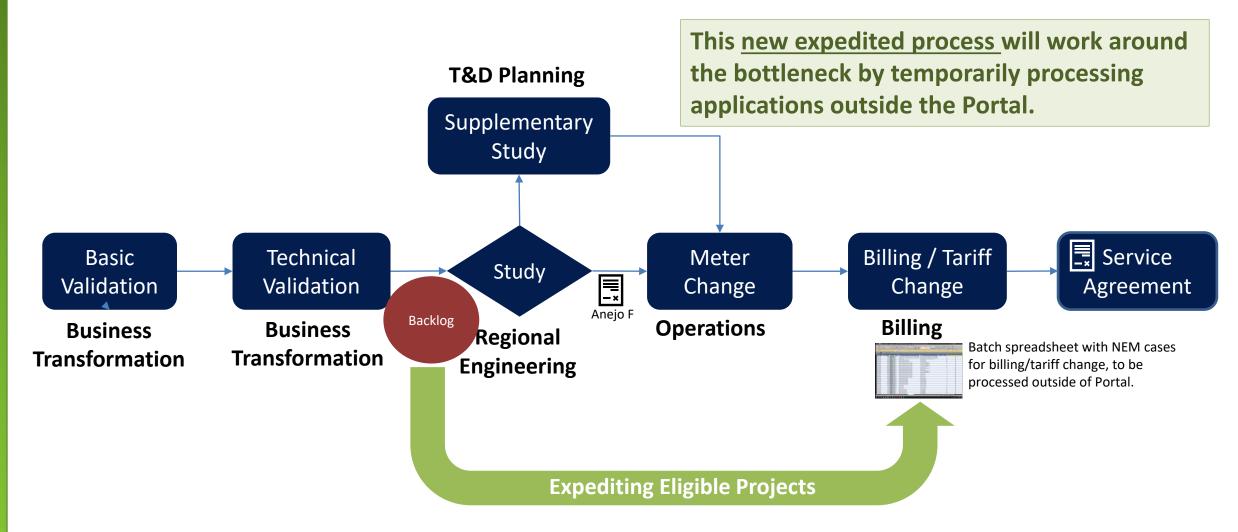
For reference, this is what the actual process looks like in the Portal.

The red lines show this application's movement in the Portal.

We are trying to streamline this.

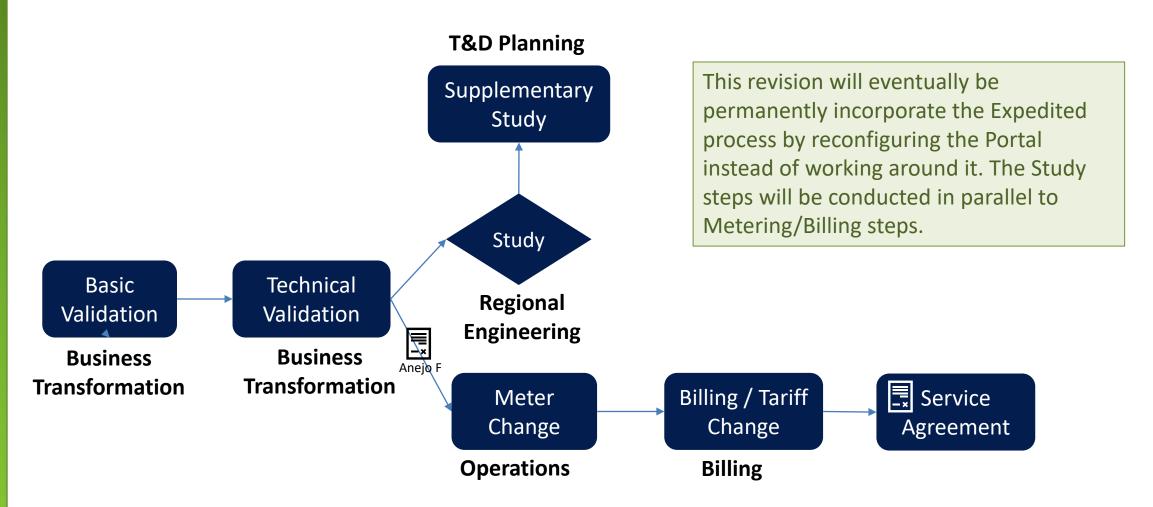


Basic Process – Expedited (<25 kW)





Basic Process – Future Revision

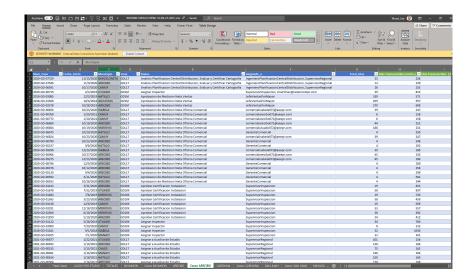




NEM Billing Change Progress

The Billing team has already started processing applications using this workaround.

- 4,500 cases were sent to Billing last week to be Expedited.
- The Billing team has activated ~2,000 of these applications in the past 1.5 weeks.
- Once activated by Billing, NEM will appear on the next bill.
- Roughly 20% of these 4,500 cases will require a new bi-directional meter, which is being scheduled.
- Another ~2,000 applications are Pending Validation and will then be expedited to Billing (~1.5 months).





Communications - NEM Queue

By processing these applications outside the Portal, we can get Billing activated as soon as possible for the customer.

However, the project is still not complete, and customers/developers will not receive the normal notifications from the Portal about project status and interconnection agreements.

As a temporary solution, LUMA has developed an Interconnection Queue spreadsheet with notifications of project status.

Final completion of projects and Service Agreement still awaits completion of remaining steps in the Portal (Study, Supplemental Study, etc).

DG Public Queue

4	А	В	D	Н	1	N
	Queue Position		Billing / Tariff Status	Application Received	Municipality	Capacity AC Total (kW)
2	1	2019-GD-00617	In Progress	3/25/2019	SAN JUAN	7.6
3	2	2019-GD-01561	In Progress	7/12/2019	GUAYANILLA	8.56
4	3	2019-GD-01681	In Progress	7/31/2019	CAYEY	3.84
5	4	2019-GD-02430	In Progress	10/15/2019	CANOVANAS	4.5
6	5	2019-GD-03149	In Progress	12/7/2019	CAYEY	5
7	6	2020-GD-00624	In Progress	2/13/2020	LAJAS	3.24
8	7	2020-GD-00687	In Progress	2/17/2020	COROZAL	3.24
9	8	2020-GD-01115	In Progress	3/12/2020	CIDRA	4
10	9	2020-GD-01218	In Progress	3/18/2020	CAROLINA	3.25
11	10	2020-GD-01233	In Progress	3/18/2020	GURABO	3.5
12	11	2020-GD-01257	In Progress	3/19/2020	GURABO	3.5
13	12	2020-GD-01272	In Progress	3/20/2020	GURABO	3.5
14	13	2020-GD-01285	In Progress	3/22/2020	CAROLINA	6.8
15	14	2020-GD-01312	In Progress	3/23/2020	JUNCOS	5.6
16	15	2020-GD-01367	In Progress	3/25/2020	CIDRA	4.54
17	16	2020-GD-01392	In Progress	3/27/2020	TOA ALTA	3.5
18	17	2020-GD-01406	In Progress	3/30/2020	CIDRA	4.5
19	18	2020-GD-01403	In Progress	3/30/2020	TOA ALTA	3.75
20	19	2020-GD-01419	In Progress	3/31/2020	CAROLINA	5.31
21	20	2020-GD-01448	In Progress	4/2/2020	GURABO	5.9
22	21	2020-GD-01467	In Progress	4/3/2020	GUAYNABO	7.96
23	22	2020-GD-01468	In Progress	4/3/2020	GURABO	3
24	23	2020-GD-01463	In Progress	4/3/2020	SAN LORENZO	3.24
25	24	2020-GD-01488	In Progress	4/6/2020	GURABO	5.75
26	25	2020-GD-01540	In Progress	4/8/2020	GURABO	4.72
27	26	2020-GD-01573	In Progress	4/9/2020	TRUJILLO ALTO	6.19
28	27	2020-GD-01577	In Progress	4/10/2020	SAN JUAN	15.36
29	28	2020-GD-01615	In Progress	4/14/2020	ARECIBO	3
30	29	2020-GD-01756	In Progress	4/25/2020	MANATI	4.72
11	30	2020-GD-01834	In Progress	5/1/2020	COROZAL	3.25
32	31	2020-GD-01890	In Progress	5/6/2020	MANATI	6.8
33	32	2020-GD-02039	In Progress	5/14/2020	CAROLINA	3.25
34	33	2020-GD-02054	In Progress	5/15/2020	CAROLINA	6
35	34	2020-GD-02247	In Progress	5/28/2020	CAROLINA	7.6
36	35	2020-GD-02417	In Progress	6/6/2020	CAROLINA	3
37	36	2020-GD-02415	In Progress	6/6/2020	GURABO	3.75



Communications - NEM Queue (cont)

Status	Quantity	Description
Recently Complete (July)	2,100	Billing team changed to NEM tariff recently, will show up on next bill.
In Progress	2,700	Billing team is actively work to change the tariff, should be active in the next 1-3 months.
Pending Validation	1,600	Recently received, still being Validated, will be active in next 1-3 months.



Internal Process – responsible areas

Key Interconnection Activities	Team Responsible
Validation Review project and system specifications	Business Transformation
Study Collect/review GIS data, Determine if Supplementary Study needed	Business TransformationRegional EngineeringGIS / Cartography
Supplementary Studies For feeders above 15% capacity	T&D Planning for DG
Meter Swap To bidirectional meter	Operations Service Order TeamGIS / Cartography
Billing / Customer Service Payment, billing/tariff, status inquiries	• Billing
Inspections For >25kW only	Regional Engineering



Contacts

Name	Department	Descrption	Email
	Business		
Alfonso Baretty	Transformation	Manager, Grid Transformation	alfonso.baretty@prepa.com
	Business		
Raul Perez	Transformation	Supervisor, Renewables	raul.perez@prepa.com
	Business		
Josue Lebron	Transformation	Supervisor, Renewables	josue.lebronelugardo@lumapr.com
Reinaldo Baretty	Distribution	Director, Dx Engineering	Reinaldo.baretty@prepa.com
Custous Boduisus	Distribution	Can luan Dist Engineer	
Gustavo Rodriguez	Distribution	San Juan - Dist. Engineer	gustavo.rodiguez@prepa.com
Rafael Machín	Distribution	Caguas - Dist. Engineer	Rafael.machin@prepa.com
Melissa Ortiz	Distribution	Bayanon - Dist. Engineer	Melissa.ortiz@prepa.com
Lea - De mare	Distribution	A see that Died Feetings	
Jesus Romero	Distribution	Arecibo - Dist. Engineer	Jesus.romero@prepa.com
Reinaldo Caquías	Distribution	Mayagüez - Dist. Engineer	reinaldo.caquias@prepa.com
	2.30110001011	, agast blott Eligineer	· cina action quitage preparedin
Eric Carlo	Distribution	Ponce - Dist. Engineer	eric.carlo@lumapr.com
Yamil Rivera	Distribution	Monacillo - Dist. Engineer	yamil.rivera@prepa.com

